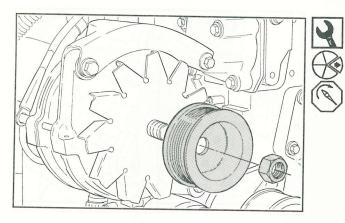
Engine Electrical System Replacement Procedures Page 8-14

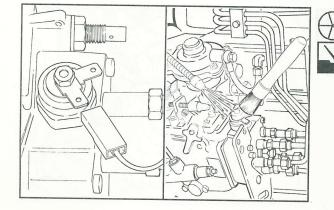
Electrical System DODGE Turbo Diesel



15/16 inch

Remove and replace alternator pulley.

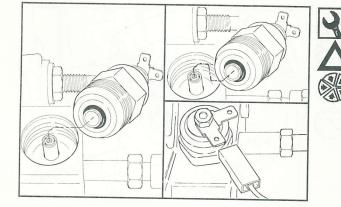
Torque Value: 80 N·m [60 ft-lbs]



Electric Fuel Shut Off Valve - Replacement

8mm

Remove the electrical wire from the valve. Clean the area around the valve thoroughly.

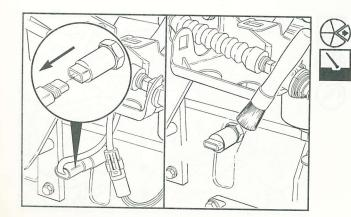


24mm

Caution: When removing the valve, be careful not to drop the piston and spring from inside the valve housing.

Replace the valve and connect the electrical wire.

Torque Value: 43 N-m [32 ft-lbs]



Oil Pressure Switch - Replacement

Remove the electrical connector from the switch. Clean the area around the switch thoroughly.